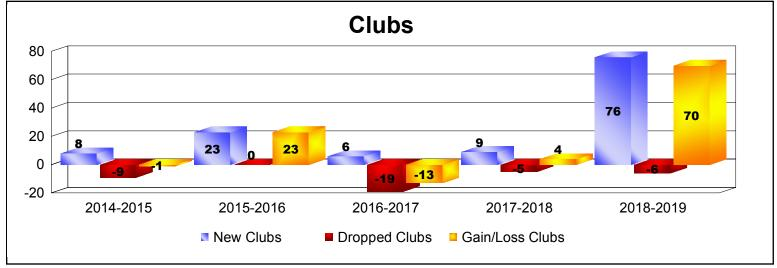
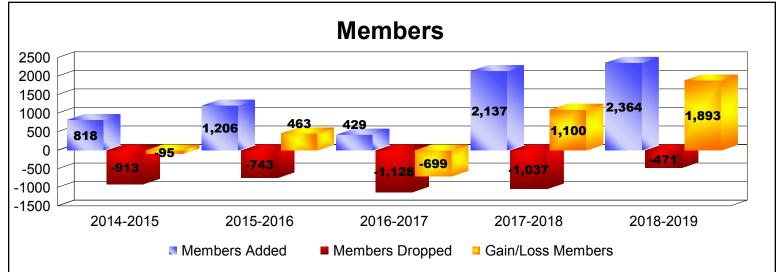
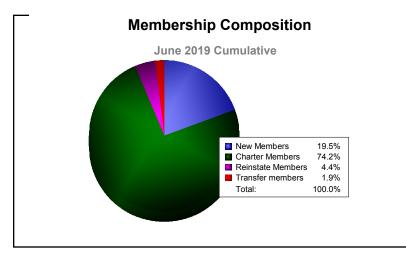
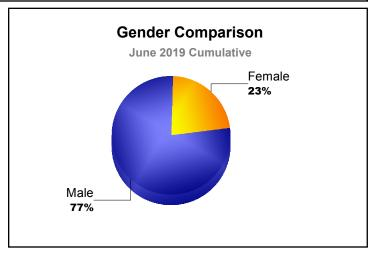
District 315A2 As of June 2019 Cumulative

Year	New Clubs	Dropped Clubs	Gain/ Loss Clubs	New Members	Charter Members	Reinstate Members	Transfer Members	Total Member Added	Total Members Dropped	Gain/ Loss Members
2014-2015	8	-9	-1	217	345	245	11	818	-913	-95
2015-2016	23	0	23	313	689	189	15	1206	-743	463
2016-2017	6	-19	-13	275	137	4	13	429	-1128	-699
2017-2018	9	-5	4	1065	563	434	75	2137	-1037	1100
2018-2019	76	-6	70	462	1753	105	44	2364	-471	1893
Average	24	-8	17	466	697	195	32	1391	-858	532









MBR0065 Page 1 of 1 10/3/2019 3:08:48PM